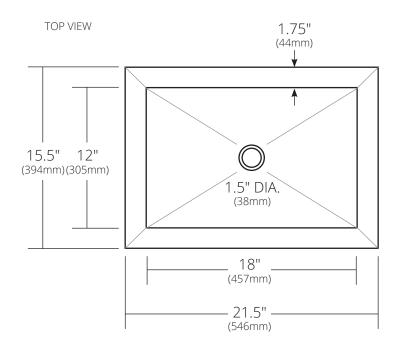
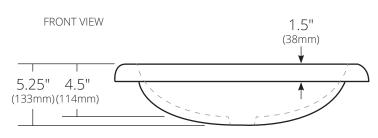


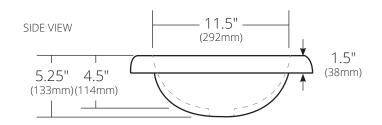
## **SPECIFICATIONS**

# **MONTECITO**

NativeStone® Collection









NSL2216-A Ash NSL2216-S Slate NSL2216-P Pearl NSL2216-E Earth

#### **PRODUCT DETAILS**

- 21.5" x 15.5" x 5.25" OD (546mm x 394mm x 133mm)
- 18" x 12" x 4.5" ID (457mm x 305mm x 114mm)
- 1.5" (38mm) drain opening
- · Handcrafted from sustainable NativeStone®
- · Sealed with impermeable nano sealer

#### **INSTALLATION**

· Drop-in

## **COORDINATING PRODUCTS**

- Drains: DR120, DR130 or DR150
- · NativeStone® Sealer

### STANDARDS COMPLIANCE

- UPC/cUPC compliant
- · ADA &

#### **IMPORTANT**

Do NOT use tape or other adhesives on NativeStone® as it may remove the sealer.

Due to the handcrafted nature of this product, it will vary in finish, texture, and other details. Dimensions may vary up to ¼" (6mm).